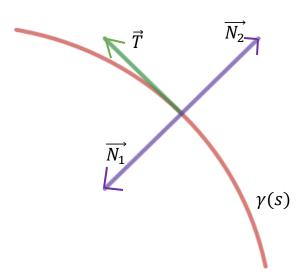
## Plane Curves

For plane curves it is possible to define curvature so that it can be positive or negative.

Suppose  $\gamma(s)$  is a unit speed parameterization of a plane curve  $\gamma$ . Then  $\gamma'(s)$  is a unit tangent vector to  $\gamma$  at  $\gamma(s)$ . Let's call this tangent vector,  $\vec{T} = \gamma'(s)$ . Since  $\gamma$  is a plane curve there are two unit vectors perpendicular to  $\vec{T}$ .



We will choose the signed unit normal,  $\overrightarrow{N_S}$  ( $\overrightarrow{N_1}$  above), of  $\gamma$  to be the unit vector obtained by rotating  $\overrightarrow{T}$  counterclockwise by  $\frac{\pi}{2}$ .

Note: If  $\overrightarrow{T} = (a, b)$  then  $\overrightarrow{N_s} = (-b, a)$ .

Since  $\gamma'(s) \cdot \gamma'(s) = 1$ , by differentiating this equation we get:

$$\gamma'(s) \cdot \gamma''(s) + \gamma''(s) \cdot \gamma'(s) = 0$$
or
 $\gamma' \cdot \gamma'' = 0.$ 

Thus  $\gamma''$  is perpendicular to  $\overrightarrow{T}=\gamma'(s)$ , just as  $\overrightarrow{N_s}$  is. Thus we can write:

$$\gamma''(s) = \kappa_s \vec{N}_s$$

 $\kappa_{\scriptscriptstyle S}$  is called the **signed curvature** of  $\gamma$  .

Notice that since  $\|\vec{N}_{s}\| = 1$  we have:

$$\kappa = \|\gamma''(s)\| = |\kappa_s| \|\vec{N}_s\| = |\kappa_s|$$

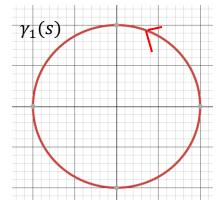
where  $\kappa$  is the (unsigned) curvature of  $\gamma$ .

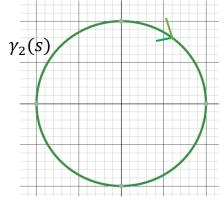
Ex. Let's consider two unit speed parameterization of the unit circle, one going counterclockwise as *s* increases, and one going clockwise as *s* increases

$$\gamma_1(s) = (\cos(s), \sin(s))$$

$$\gamma_2(s) = (\cos(s), -\sin(s)).$$

Calculate the signed curvatures of  $\gamma_1$  and  $\gamma_2$  .





$$\vec{T}_1 = {\gamma'}_1(s) = (-\sin(s), \cos(s))$$

$$\vec{N}_S(s) = (-\cos(s), -\sin(s))$$

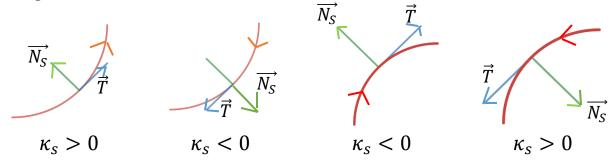
$${\gamma''}_1(s) = (-\cos(s), -\sin(s)) = 1(\vec{N}_S)$$

So the signed curvature of  $\gamma_1$  is equal to 1 at all points.

$$\vec{T}_2 = {\gamma'}_2(s) = (-\sin(s), -\cos(s))$$
  
 $\vec{N}_S(s) = (\cos(s), -\sin(s))$ 
  
 ${\gamma''}_2(s) = (-\cos(s), \sin(s)) = -1(\vec{N}_S)$ 

So the signed curvature of  $\gamma_2$  is equal to -1 at all points.

In general we have:



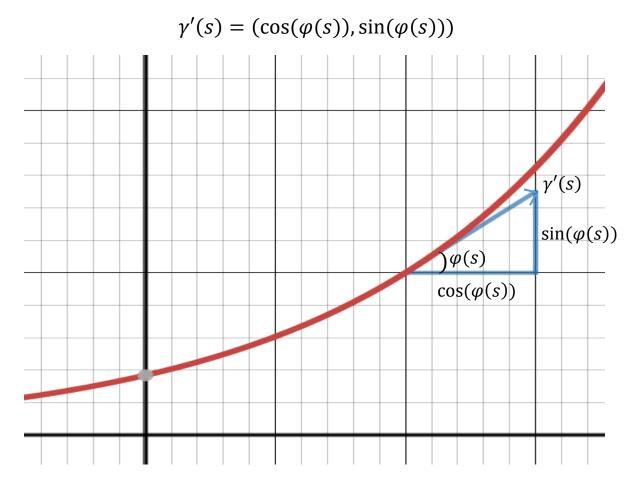
If  $\gamma(t)$  is a regular plane curve (not necessarily unit speed) we define its unit tangent  $\overrightarrow{T}$ , its signed normal  $\overrightarrow{N_S}$ , and its signed curvature  $\kappa_S$  to be those of a unit speed parametrization of  $\gamma$ . Thus we have:

$$\vec{T} = \frac{d\gamma}{ds} = \frac{\frac{d\gamma}{dt}}{\frac{ds}{dt}} = \frac{\gamma'(t)}{\|\gamma'(t)\|}.$$

 $\overrightarrow{N_{\mathcal{S}}}$  is again obtained by rotating  $\overrightarrow{T}$  by  $\frac{\pi}{2}$  counterclockwise and

$$\frac{d}{dt}(\vec{T}) = \frac{d(\vec{T})}{ds}\frac{ds}{dt} = \kappa_S \frac{ds}{dt} \vec{N}_S = \kappa_S ||\gamma'(t)|| \vec{N}_S.$$

The signed curvature has a simple geometric interpretation in terms of the rate at which the tangent vector rotates. Let  $\gamma$  be a unit speed curve, then if  $\varphi(s)$  is the angle the tangent vector makes with the x-axis we have:



 $\varphi(s)$  is called the **turning angle** of  $\gamma$ .

Proposition: Let  $\gamma(s)$  be a unit speed plane curve, then  $\kappa_s = \frac{d\varphi}{ds}$ .

Proof: 
$$\overrightarrow{T} = (\cos \varphi, \sin \varphi)$$

$$\frac{d\overrightarrow{T}}{ds} = \left(-(\sin \varphi) \frac{d\varphi}{ds}, (\cos \varphi) \frac{d\varphi}{ds}\right)$$

$$= \frac{d\varphi}{ds}(-\sin \varphi, \cos \varphi) = \frac{d\varphi}{ds} \overrightarrow{N_s}$$

$$\Rightarrow \kappa_s = \frac{d\varphi}{ds}.$$

Now we can derive a formula to  $K_S$  for any smooth, regular curve in a plane.

$$\kappa_S = \frac{d\varphi}{ds} = \frac{\frac{d\varphi}{dt}}{\frac{ds}{dt}}$$

Suppose  $\gamma(t) = (x(t), y(t))$ , then:

$$\frac{ds}{dt} = \sqrt{(x')^2 + (y')^2} \text{ , since } \frac{ds}{dt} = ||\gamma'(t)||.$$

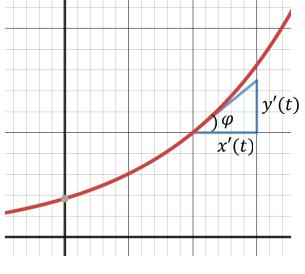
Since 
$$\gamma'(t) = (x'(t), y'(t))$$
 is tangent to  $\gamma(t)$ 

$$\tan \varphi = \frac{y'(t)}{x'(t)} \text{ or } \varphi = \tan^{-1}(\frac{y'}{x'})$$

$$\frac{d\varphi}{dt} = \frac{1}{1 + \left(\frac{y'}{x'}\right)^2} \left(\frac{x'y'' - y'x''}{(x')^2}\right)$$

$$\frac{d\varphi}{dt} = \frac{1}{(x')^2 + (y')^2} (x'y'' - y'x'')$$

$$\kappa_S = \frac{d\varphi}{ds} = \frac{\frac{d\varphi}{dt}}{\frac{ds}{dt}} = \frac{x'y'' - y'x''}{((x')^2 + (y')^2)^{\frac{3}{2}}}.$$



Ex. Find the signed curvature of  $\gamma(t) = (\cos t + t \sin t, \sin t - t \cos t)$ .

$$x(t) = \cos t + t \sin t$$

$$x'(t) = -\sin t + t \cos t + \sin t$$

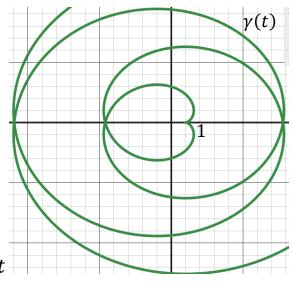
$$= t \cos t$$

$$x''(t) = -t \sin t + \cos t$$

$$y(t) = \sin t - t \cos t$$

$$y'(t) = \cos t + t \sin t - \cos t = t \sin t$$

$$y''(t) = t \cos t + \sin t$$



$$\kappa_{S} = \frac{x'y'' - y'x''}{((x')^{2} + (y')^{2})^{\frac{3}{2}}}$$

$$= \frac{(t\cos t)(t\cos t + \sin t) - (t\sin t)(-t\sin t + \cos t)}{(t^{2}\cos^{2}t + t^{2}\sin^{2}t)^{\frac{3}{2}}} = \frac{t^{2}}{|t|^{3}} = \frac{1}{|t|}.$$

Ex. Suppose  $\gamma$  is a curve in  $\mathbb{R}^2$ . Using the formula for the curvature,  $\kappa$ , of a curve in  $\mathbb{R}^3$  (or  $\mathbb{R}^2$ ), and the formula for the signed curvature,  $\kappa_s$ , in  $\mathbb{R}^2$ , show  $|\kappa_s| = \kappa$ .

Let 
$$\gamma(t) = (x(t), y(t), 0)$$
.  
 $\gamma'(t) = (x'(t), y'(t), 0)$ .  
 $\gamma''(t) = (x''(t), y''(t), 0)$ .

$$\kappa = \frac{\|\gamma'' \times \gamma'\|}{\|\gamma'\|^3}$$

$$\gamma'' \times \gamma' = \begin{vmatrix} \vec{i} & \vec{j} & \vec{k} \\ x'' & y'' & 0 \\ x' & y' & 0 \end{vmatrix} = (x''y' - y'x'')\vec{k}$$

$$\|\gamma'' \times \gamma'\| = |x''y' - y'x''|$$

$$\|\gamma'\|^3 = \left(\sqrt{(x')^2 + (y')^2}\right)^3 = ((x')^2 + (y')^2)^{\frac{3}{2}}$$

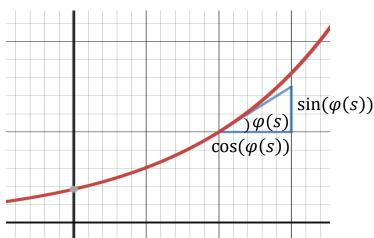
$$\kappa = \frac{\|\gamma'' \times \gamma'\|}{\|\gamma'\|^3} = \frac{|x''y' - y'x''|}{((x')^2 + (y')^2)^{\frac{3}{2}}} = |\kappa_s|$$

The fact that  $\kappa_S=\frac{d\varphi}{ds}$  has an interesting consequence for the total curvature of unit speed closed curves in a plane. If we let l be the length of the closed curve, then:

Total signed curvature 
$$=\int_0^l \frac{d\varphi}{ds} ds = \varphi(l) - \varphi(0) = 2\pi n$$
;  $n \in \mathbb{Z}$ .

Fundamental Theorem of Plane Curves: let  $\kappa: (\alpha, \beta) \to \mathbb{R}$  be any smooth function. Then, there is a unit speed curve  $\gamma: (\alpha, \beta) \to \mathbb{R}^2$  whose signed curvature is  $\kappa$ . Furthermore, if  $\bar{\gamma}: (\alpha, \beta) \to \mathbb{R}^2$  is any other unit speed curve whose signed curvature is  $\kappa$ , then  $\gamma$  and  $\bar{\gamma}$  differ by a rotation and/or a translation.

Idea of Proof: Given any smooth function  $\kappa$ :  $(\alpha,\beta)\to\mathbb{R}$  we want to construct a curve  $\gamma(s)$  such that  $\kappa_s=\frac{d\varphi}{ds}=\kappa$  for  $\gamma(s)$ .



$$\gamma'(s) = \vec{T} = (\cos \varphi, \sin \varphi)$$

$$\gamma''(s) = \frac{d\vec{T}}{ds} = \left(-(\sin\varphi)\frac{d\varphi}{ds}, (\cos\varphi)\frac{d\varphi}{ds}\right).$$

We can find a curve  $\gamma(s)$  with  $\frac{d\varphi}{ds}=\kappa$  by integrating this last expression twice:

$$\gamma'(s) = \left(\int -(\sin\varphi) \frac{d\varphi}{ds} ds, \int (\cos\varphi) \frac{d\varphi}{ds} ds\right)$$
$$= (\cos\varphi(s) + C_1, \sin\varphi(s) + C_2)$$
$$\gamma(s) = \left(\int (\cos\varphi(s) + C_1) ds, \int \sin(\varphi(s) + C_2) ds\right).$$